

## GridKa School 2010 Event Overview



#### **Christopher Jung**

Information sources, lectures and hands-on tutorials/workshops, breaks, social events, preparation for courses. miscellaneous, partner projects and supporting companies


STEINBUCH CENTRE FOR COMPUTING - SCC

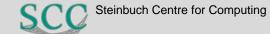
#### Information sources



- School bag
- GridKa School website:
  <a href="http://www.kit.edu/gridka-school">http://www.kit.edu/gridka-school</a>
- By e-mail: GridKa-School@scc.kit.edu
- Ask any member of the organizing team







### Lectures and hands-on tutorials/workshops



 All lectures take place in the Aula auditorium.



All hands-on tutorials/workshops take place in seminar rooms 156, 157, 160 and 162. These rooms are local in the back of this building.



#### **Breaks**



#### Coffee breaks:

There are coffee, tea, juice, water, fruits and cookies available in Aula auditorium and all seminar rooms.



#### Lunch:

- Lunch takes place in the canteen of KIT North (building on the other side of the street).
- Lunch buffet will be served in a separate section on the first floor on the left. Buffet opens at 12:30.







#### **Social Events**



- "Tarte flambée" evening
  - Tonight after guided GridKa tours, in front of SCC North
  - Alcohol-free beverages and beer
  - Return to KA downtown: via special shuttle bus service and S-Bahn (tickets will be provided)
- School Dinner
  - Thursday night at 20:00
  - At Best Western Queens Hotel (in walking distance from central train station)







## Preparation for courses: dCache and ROOT/PROOF; ssh port GridKa School machines




- Participants of these courses have been sent instructions for setting up their notebooks for these courses
- dCache course participants can talk to the instructors during lunch break on Tuesday in Aula if there are any questions or problems
- To access GridKa School machines for the courses
  - use the login info that you found in your school bag and
  - use port 24 (not 22) for ssh.

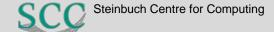
#### **Miscellaneous**



- WLAN
  - You can find an access information sheet in your school bag.
- Group picture
  - will be taken on Tuesday during the coffee break in the morning
- Slides
  - Talks and training material will be uploaded during and after GridKa School
- Evaluation sheets
  - There is one sheet per day.
  - Please fill them out. It helps us a lot!
- Air conditioning
  - works properly only if doors are closed.







### Partner projects and supporting companies



Partner projects















Supporting companies











# Thank you for your attention! Are there any questions?

STEINBUCH CENTRE FOR COMPUTING - SCC

